Inserts between pages 106 and 107:

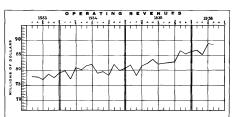
TABLE XI. -- FEDERAL COMMUNICATIONS COMMISSION

ACCOUNTING, STATISTICAL, AND TARIFF DEPT. WASHING ON D. C.

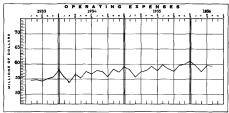
SUMMARY OF MONTHLY REPORTS OF LARGE TELEPHONE CARRIERS IN THE UNITED STATES

Compilations, subject to revision, from repets of revenues and expenses of telephone carriers, each having annual Garating revenues in excess of \$250,000

									FOR T	HE MORTH OF AP	1, 1936 AND	1935.		
	United	States	New Engle	ed Region	Middle Atla	ntic Region	Great Lak	es Region	Eastern	District	Changes	e Region		
Itom	1936	1935	1936	1935	1936	1935	1936	1935	1936	i935	1956	1935		
Number of company telephones in service at end of month	15,004,403	14,366,643	1,454,007	1,418,399	4,295,517	4,163,490	3,237.995	3,076,297	6,967,479	6,660,166	701,907	662,351		
GRAFIE EXPENSES Substitute Station revenues Public telephone revenues Miscaliameous local service revenues Miscaliameous local service revenues Miscaliameous toll service revenues Miscaliameous toll services revenues Miscaliameous toll services common services and	\$55,961,672 3,665,351 944,322 25,897,797 2,710,136	\$51,266,163 3,437,778 866,618 20,696,260 2,371,207	\$1,922,996 311,261 46,212 1,638,836 61,961	\$4.763,463 310,000 40,199 1,460,132 74,362	\$18,009,692 2,055,893 360,218 10,737,902 2,002,974	\$17,264,166 1,925,668 331,286 9,417,330 1,719,367	\$11,780,687 660,533 142,973 3,181,796	\$10,996,751 623,588 157,416 2,779,065	\$34,718,977 3,027,667 569,469 15,518,494 1,079,334	\$33,004,400 21,699,496 589,303 13,696,507	\$2,247,330 210,574 22,666 675,601 19,510	\$2,168,081 172,524 19,947 609,034 19,800		
licenses	1,069,632 3,324,012 279,405 68,753,917	1,006,106 3,160,366 337,776 62,436,922	875 223,682 19,929 7,805,499	1,700 230,062 23,376 6,656,580	1,404,638 120,112 35,529,664	1,379,586 165,616 32,666,202	955,569 28,600 16,547,140	516,942 26,291 15,861,280	2,183,669 168,641 79,262,303	2,126,550 217,465 55,006,002	346 147,405 8,666 5,314,946	5,112,517 3,112,517		
OFFIGURE STREETS Depredetion and attraordinary retirements All other mantemenses Traffic expenses General argument granes General office salaries and expenses General office salaries and expenses General service and licenses All other operating expenses Operating expenses Operating expenses	14,507,210 15,717,614 11,782,137 6,739,779 4,614,169 1,062,614 4,919,190 59,542,933	14,705,013 14,835,574 10,986,998 6,408,019 4,626,664 979,964 5,151,985 57,662,609	1,735,417 1,490,160 1,215,285 560,423 380,923 99,195 215,897 5,141,121	1,204,647 1,349,260 1,164,120 539,664 322,135 93,666 230,077 4,971,969	5,591,917 6,363,757 4,035,247 2,555,406 2,365,472 349,302 3,136,056 24,416,159	5,850,402 6,084,993 3,769,982 2,420,984 2,192,640 384,757 3,161,299 23,864,957	2,716,137 2,727,572 2,301,88 1,2%,989 768,082 221,569 938,018 10,530,211	2,726,376 2,526,239 2,142,546 1,551,927 200,701 749,201 10,425,135	9,983,671 10,601,909 7,999,817 8,78,178 3,89,877 670,066 3,589,973 80,089,891	9,605,465 10,000,502 7,060,566 4,212,335 3,342,330 619,864 4,140,577 39,201,661	520, 351 536, 343 592, 062 295, 262 131, 174 44, 271 124, 71.6 2, 174, 161	516,694 533,660 462,178 278,211 165,521 41,291 107,057 2,104,552		
INCOME ITEMS: Bet operating revenues Bent from lease of operating property Rent for lease of operating property Met operating income before tax	29,220,96 1 915 915	24,746,313 633 7,060	2,064,378	1,684,611	11,111,505 619 180	9,063,645 737 35	6,016,929 50 50	4,8%,007 90 51	19,192,612 669 170	15,604,341 367 86	1,140,367	1,007,965		
deduction	29,207,465 10,389,766 18,617,699	24,740,066 6,439,158 16,300,908	2,064,378 678,582 1,385,796	1,664,611 556,914 1,325,697	11,112,004 3,936,462 7,175,942	9,064,147 2,926, 31 9 6,137,737	6,016,929 2,279,916 3,737,013	4,656,064 1,936,233 2,919,651	19,193,311 6,894,960 12,296,351	15,604,682 5,421,557 10,365,265	1,140,367 374,581 765,786	1,007,965 322,612 685,153		
Ratio of expenses to revenues (5)	67.09	69.98	71.35	72.51	68.73	72.42	63.64	68,22	67.62	71.27	65.60	67.62		
CEMODS IN CASITAL LYBES: Increase during month: In "Telephone plant" In "Oupital stock"	5,930,532 347,000 89,713,900	2,515,696 4,400 4 450,605	57d,695	456,133	1,025,915 347,000 4 249,100	155,769 a 605	1,495,624	1,075,576	3,096,294 347,000 6 249,100	1,689,498 4,400 4,805	523.459	1,460		
	Southeast	era Region	Southern	District	North Cont	ral Region	South Cont	ral Region	Mountain		Padific	Region	Western	District
Item	Southeast 1936	rn Region 1935	Southern 1936	District 1935	North Cont 1936	ral Region 1935	South Cont 1936	rel Region 1935	Nombal 1936	Region 1935	Pactific 1936	Region 1935	Western 1936	District 1935
Number of company telephones in service at end of month														
Rember of company telephones in service at end of month. OFFICETION SERVICES. Substition systems. Substitions station revenues. Historian-out local service revenues. Miscellan-out local service revenues. Miscellan-out local service revenues.	1936	1935	1936	1935 1,633,245 15,142,590 240,912 75,722 1,967,745 48,682	1936 620,752 \$2,334,637 32,763 \$0,596 903,018 31,793	1935 765,966 \$2,206,666 24,065 39,276 535,672 29,946	1,422,760 1,422,760 \$4,467,613 99,870 98,416 2,067,176 99,300	1935 1,364,518 \$4,250,357 90,966 96,342 1,656,596 78,138	1936 \$30,153 \$1,214,936 17,493 15,276 519,441 \$1,966	1935 \$66,293 \$1,1\$0,160 15,089 18,15\$ \$69,938 35,000	1936	1935	1936	1935
Number of conjunct takephones in merrics at each of month. CENTRALING SERVICES AND	1936 1,035,103 \$3,066,188 74,186 56,375 1, bes.586	1935 970,694 92,974,509 66,366 53,774 1,356,711	1,737,010 \$5,313,518 264,722 79,041 2,170,849	1,633,245 1,633,245 \$5,142,590 240,912 73,721 1,967,745	1936 620,752 \$2,354,637 32,763 \$0,595 903,018	1935 785,986 \$2,206,866 28,085 39,278	1936 1,322,760 \$4,347,613 99,870 96,318 2,067,176	1,364,518 \$4,250,357 90,506	1936 \$30,153 \$1,214,936 17,493 15,276 19,441	1935 \$66,293 \$1,1\$0,160 15,089 18,19\$ \$69,938	1936 1,606,229 185,927,991 222,656 121,628	1935 1,516,495 \$5,901,770 203,330 113,950 1,87,600	1936 4,279,914 \$13,955,377 372,962 275,878 5,608,494	1935 \$,075,212 \$15,099,153 337,910 263,794 5,022,005
Ramber of company talephones in service at and of month organization provides Subscribury station revenues Multi-talephone revenues Multi-talephone revenues Missage tolls Missage tolls Missage tolls Missage tolls Missage tolls Missage tolls	1936 1,035,103 \$3,066,188 76,375 1,95,286 35,280 211,306	1935 970,694 12,974,509 65,366 53,774 1,395,774 29,282 192,724 55,709	1936 1,737,010 \$5,313,518 264,722 79,041 2,170,849 75,050	1935 1,633,245 \$5,142,590 240,912 15,721 1,967,745 88,662	1936 620,752 \$2,334,637 32,763 \$0,596 903,018 31,793	1935 765,966 \$2,206,666 26,065 39,276 25,572 29,946 7,163 19,022 11,405	1,322,750 1,322,750 \$4,347,613 99,570 96,318 2,067,316 99,300 1,623 340,030 33,327	1,364,516 \$\$\bar{4},250,357 \$90,906 \$6,352 1,656,352 1,754 34,939 1,794 34,939 30,179	1936 \$30,173 \$1,214,936 17,493 15,276 59,441 \$1,968 \$3,074 \$1,369	1995 806,293 \$1,180,160 15,089 18,158 89,938 35,000	1996 1,606,229 22,596 121,626 2,096,617 182,645 218,645	1935 1,516,455 \$5,501,770 303,330 13,980 1,697,600 152,343 144 146,479 37,703	1936 4,279,914 413,955,377 372,962 275,878 5,668,454 315,966 10,150 761,392 81,970	1935 1,075,212 13,099,153 337,310 26,794 5,022,005 295,827
Number of company telephones is merries as and of much in the Company telephone in the Company t	1,035,103 \$3,066,188 76,146 56,746 1,595,756 211,326 13,596 211,326 4,918,937 4,918,937 4,918,937 4,918,937 4,918,937 10,938 10,	1995 970,694 12,974,909 65,764 1,396,711 25,779 4,651,399 4,651,399 4,651,399	1,737,010 1,737,010 55,313,516 26,722 26,723 27,020 35,731 35,731 35,731 35,731 1,344,356 1,344,356 1,345,356 1,345,356 1,345,356 1,345,356 1,345,356 1,345,356 1,345,356 1,345,356 1,345,356 1,345,356 1,345,356 1,345,356 1,345,356	1,655,845 165,182,590 200,932 1,967,763 1,967,763 1,967,764,106 1,365,768 1,165,7	\$2,956 \$2,94,637 \$2,762 \$2,763 \$0,595 93,048 \$1,793 \$1,109 \$1,109 \$1,109 \$1,000	1935 765,966 42,206,666 280,065 39,276 650,677 61,106 11,106 12,266,667 77,165 12,777,785 147,	1,356 1,422,760 29,477,613 99,477,613 99,477 34,418 29,071,714 1,162 390,030 31,327 7,141,105 1,162 1,	1,364,516 1,364,516 1,364,516 1,504,516 1,504,516 1,504,516 1,106	139.6 \$1,214,996 \$1,214,996 \$1,526 \$1,566 \$1,676 \$1,677,687 \$24,415 \$25,110	1995 \$0,6,293 \$1,180,100 15,195 160,939 35,000 15,195 160,331 17,735,193 17,735,193 197,167 197,167 1,795,193 1,795 1,79	1,606,229 1,606,229 12,626 12,626 12,626 12,626 12,627 12,627 1,427 1,427 1,611,612 1,126,622 1,126,622 1,126,622 1,126,622 1,126,622 1,126,622 1,126,622	1,916,495 1,916,495 1,916,495 10,500,170 11,500 1,600,170 1,	1936 4,279,914 413,925,377 777,966 5,007,996 10,159 701,392 2,396,149 3,560,909 3,767,902 2,976,869 1,775,150	1935 \$1,077,212 \$15,099,125 3377,810 805,794 5,022,000 599,827 19,849 19,646,814 3,073,846 2,734,849
Number of company balagiones is service to see of most. In section of most in the company of th	1,035,103 \$3,066,124 \$3,066,124 \$4,375 1,495,246 15,590 1,906 \$4,916,517 \$60,079 \$71,600 \$71	1975.694 14.574.999 14.574.999 15.774.999 15.774.711 15	1,737,010 1,737,010 19,313,514 29,713,014 29,713,014 29,713,014 346,713,016 5,233,455 1,364,356 1,364,366 1,364	1935 1,633,245 5,142,590 60,932 1,632,782 1,642,642 1,642,783 1,642,783 1,642,784 1,165,784 1,165,784 1,165,784 1,167,784 1,16	1936 \$20,752 \$2,324,637 \$2,763,637 \$2,763,637 \$3,764,637 \$3,17,944 \$3,146,767 \$5,146,767 \$20,	1935 765,966 42,206,666 42,206,667 39,276 715,529 716,539 717,526	1936 1,422,760 1,422,760 1,422,760 1,421,433 1,421,433 1,423 1,423 1,142,133 1,142,133 1,142,133 1,142,133 1,142,133 1,142,133 1,142,133 1,143,133 1,	1935 1,364,534 \$4,250,597 50,596 50,596 1,694,596 1,694,596 1,106,499 6,670,310 1,106,497 1,106,497 1,136,497	139.6 130.125 11.7493 13.5764 13.5764 14.309 1.577.67 1.577	1995 \$0.6,293 \$1,180,160 15,069 15,194 15,076 15,276 17,775,180 26,276 26,276 26,276 26,276 26,276 26,276 26,276 26,276 26,276 26,276 26,276 26,276 27,177 27,777 27,777	1,506,229 1,606,229 1,977,991 120,566 2,006,677 1 161,695 221,495 24,495 24,196,796,796 1,141,141 1,611,612 1,616,605 341,796,796 357,7405 35,754,005 35,754,005 35,754,005	1,516,495 1,516,495 1,516,495 101,516	1,936 4,277,914 433,995,377 372,562 275,674 335,796 40,790 21,596,149 2,596,149 2,596,149 3,590,190 3,590,190 3,590,190 3,590,190 7,840,290 7,840,290 7,840,290 7,840,290 7,840,290 7,840,290	1935 \$1,077,212 \$15,099,155 337,100 337,100 337,100 5,000,000 700,000 700,000 700,000 100,00
Number of copput thisphones is merries at each of much in the company thisphones is merries. The company of the	1,055,103 13,066,1448 15,146 1,455,248 1,455,248 1,455,248 11,326 13,526 13,526 13,526 13,526 13,526 13,526 13,526 13,526 13,526 13,526 13,526 13,526 13,526 13,526 13,526 13,526 13,526 14,526 14,526 15,526 16,527 16,52	1975.694 14.574.509 15.574.509 14.574.509 15.574.711 15.775 15.779 16.57.701 15.705 16.57.703 16.57.703 1701.606	1,737,010 1,737,010 59,313,018 206,732,018 2,170,849 2,170,849 3,56,733,103 86,733,103 1,766,193 1,766,193 1,766,193 1,766,193 2,775,936 2,775,936 2,775,936	1,637,545,5 \$5,140,590,512 \$6,150,512 \$	1936 620,792 \$2,324,637 \$2,763,637 \$0,755	1935 765,996 42,006,666 43,009,955,472 50,966 7,160 11,905 12,906 577,179 577,179 577,179 578,132 578,	1,422,760 1,422,760 2,451,451 2,451,176 3,500 3,000 3,000 3,000 1,100,71,491 1,100,771,497 35,427 4,611,120 4,611,120 5,525,400 6,177 6,255,400	1,364,534 \$4,600,397 \$0,999 \$0,999 1,994,999 1,994,999 1,095,999 1,095,999 1,095,999 1,095,999 1,166,999 1,106	139,6 130,123 141,935 171,933 171,933 1,577,671 1,369 1,577,677 324,855 324	1995 \$0.6,293 \$1,180,160 15,089 184,193 35,000 35,000 35,000 1,775,949 11,775,949 120,220 120,220 120,230 1,775,940 120,230	1,606,229 28,997,991 222,566 222,566 22,006,47 1 160,675 24,465 32,300 45,756,755 24,465 32,300 45,756,755 25,756,755 3,160,304 3,160,304	1,516,495 1,516,495 1,516,495 1,516,495 1,517 1,	1,936 4,279,914 433,995,377 776,396 20,315,966 3,556,396 21,755,166 21,	\$395 \$,077,212 \$13,090,153 377,700 \$7,000,100 \$7,000,100 \$7,000
Rusher of company heliphones is nortice to the of much. It and of much. Proceedings of much and the ortice of mu	1,055,103 1,055,103 10,146 10,156 1,055,104 1,055,104 1,050	1975.694 14.574.999 14.574.999 15.774.999 15.774.711 15	1,737,010 1,737,010 19,313,514 29,713,014 29,713,014 29,713,014 346,713,016 5,233,455 1,364,356 1,364,366 1,364	1935 1,633,245 5,142,590 60,932 1,632,782 1,642,642 1,642,783 1,642,783 1,642,784 1,165,784 1,165,784 1,165,784 1,167,784 1,16	1936 \$20,752 \$2,324,637 \$2,763,637 \$2,763,637 \$3,764,637 \$3,17,944 \$3,146,767 \$5,146,767 \$20,	1935 765,966 42,206,666 42,206,667 39,276 715,529 716,539 717,526	1936 1,422,760 1,422,760 1,422,760 1,421,433 1,421,433 1,423 1,423 1,142,133 1,142,133 1,142,133 1,142,133 1,142,133 1,142,133 1,142,133 1,143,133 1,	1935 1,364,534 \$4,250,597 50,596 50,596 1,694,596 1,694,596 1,106,497 1,106,497 1,106,497 1,106,497 1,136,497	139.6 130.125 11.7493 13.5764 13.5764 14.309 1.577.67 1.577	1995 \$0.6,293 \$1,180,160 15,069 15,194 15,076 15,276 17,775,180 26,276 26,276 26,276 26,276 26,276 26,276 26,276 26,276 26,276 26,276 26,276 26,276 27,177 27,777 27,777	1,606,209 20,007,901 20,007,901 20,007 20,00	1,516,495 1,516,495 1,516,495 1,516,495 100,330 110,796 110,796 110,796 110,797 110,797 110,797 110,797 110,797 110,798	1,956 4,577,914 433,995,377 772,562 573,576 10,190 10,190 21,794,197 3,500,909	\$395 \$4,073,212 \$433,999,153 \$377,150,50 \$590,507 \$790,507 \$



APRIL, 1936





Refunds, amounting approximately to \$16,000,000, to Chicago coin-box subscribers covering on 11-year period were defauted during June 1994 by the Illinois Bell Telephone Co., but have been restored in above charts to preserve the consideracy of the trend.

FEDERAL COMMUNICATIONS COMMISSION

ACCOUNTING, STATISTICAL AND TARIFF DEPT.
VASHINGTON, D.C.
SUMMARY OF MONTHLY REPORTS OF LARGE TELEPHONE CARRIERS IN THE UNITED STATES

COMMISSION STATES OF LARGE TELEPHONE CARRIERS IN THE UNITED STATES

COMMISSION STATES OF LARGE TELEPHONE CARRIERS IN THE UNITED STATES

COMMISSION STATES OF LARGE TELEPHONE CARRIERS IN THE UNITED STATES

COMMISSION STATES OF LARGE TELEPHONE CARRIERS IN THE UNITED STATES

COMMISSION STATES OF LARGE TELEPHONE CARRIERS IN THE UNITED STATES

COMMISSION STATES OF LARGE TELEPHONE CARRIERS IN THE UNITED STATES

COMMISSION STATES OF LARGE TELEPHONE CARRIERS IN THE UNITED STATES

COMMISSION STATES OF LARGE TELEPHONE CARRIERS IN THE UNITED STATES

COMMISSION STATES OF LARGE TELEPHONE CARRIERS IN THE UNITED STATES

COMMISSION STATES OF LARGE TELEPHONE CARRIERS IN THE UNITED STATES

COMMISSION STATES OF LARGE TELEPHONE CARRIERS IN THE UNITED STATES

COMMISSION STATES OF LARGE TELEPHONE CARRIERS IN THE UNITED STATES

COMMISSION STATES OF LARGE TELEPHONE CARRIERS IN THE UNITED STATES

COMMISSION STATES OF LARGE TELEPHONE CARRIERS IN THE UNITED STATES

COMMISSION STATES OF LARGE TELEPHONE CARRIERS IN THE UNITED STATES

COMMISSION STATES OF LARGE TELEPHONE CARRIERS IN THE UNITED STATES

COMMISSION STATES OF LARGE TELEPHONE CARRIERS IN THE UNITED STATES OF LARGE TELEPHONE CARRIERS OF LARGE TELEPHONE CARRIERS IN THE UNITED STATES OF LARGE TELEPHONE CARRIERS OF LARGE TELEPHONE CARRIERS

Freill to the property of the control of the contro	United 1936 194, 129, 570 11, 526, 177 12, 526, 178 10, 621, 179 13, 347, 784 1, 500, 673 13, 347, 784 1, 500, 673 13, 501, 673 13, 501, 673 13, 501, 673 13, 501, 673 13, 501, 673 13, 501, 673 13, 501, 673 13, 501, 673 14, 603 16, 609 16, 609 16, 609	\$295.24 \$293.047,190 \$293.047,190 \$3.504,690 \$7.600,095 \$4.600,000 \$1.700,000	1936 \$19,435,029 1,295,130 6,281,193 3,276 904,018 65,912 26,345,327 2,279,024 4,609,477 2,279,020 1,277,020 1,277,020	1935 118,937,632 1,836,488 1,836,488 5,280,640 925,297 26,998,804 1,907,325 24,868,886 21,1308	#11.731.563 6.134.565 8.134.565 1.134.565 1.1607.521 6.084.504 1.507.021 1.507.021 1.507.005 1.5	1	Great La. 1936 \$46.3d9,576 2,595.649 12,649,399 1,009,249 2,113,704 141,203 64,674,743	\$35 Pegion 1935 \$43, 59d, 666 2, 534, 614 609, 878 10, 817, 69d 905, 512 2, 633, 599 2, 643, 597 99, 644, 577	\$137,5%,16% 1137,5%,16% 1137,5%,16% 12,065,56 2,360,390 99,960,265 9,370,74% 8,760,665 8,792,96% 833,630,791	1935 \$130,746,292 11,897,046 2,107,097 52,269,662 6,276,958 \$,134,460 6,260,767 216,376,299	1936 \$46,921,752 \$699,752 \$09,752 \$0,626 \$2,539,284 \$6,012 \$1,392 \$4,575 \$1,392 \$4,1951 \$12,949,576	\$4,506,299 705,796 77,105 2,249,517 73,994 2,471 931,626		
General Statement Fig. Fig. The Control of Statement Fig. The Control of	2214, 129, 570 114, 522, 178 1272, 021 10, 692, 172 10, 992, 102 10, 992, 102 10, 992, 102 10, 992, 102 10, 992, 102 10, 992, 102 10, 992, 102 10, 992, 102 10, 992, 102 10, 992, 102 10, 992, 102 10, 992, 102 10, 10	\$203.047.190 13.804.699 76.501.085 9.650.085 \$1.64.802 12.474.200 12.474.200 203.87.097 203.87.097 56.794.309 56.794.309 57.987.017 16.457.147	\$19, \$35,025 1,995,130 1,853,136 5,868,175 321,991 904,014 904,014 904,014 904,014 904,014 904,014 904,014 904,014 904,014 1,975,925 \$4,995,225 5,679,924 \$4,995,225 5,679,924 \$4,995,225 5,679,924 \$4,995,225 \$4,995,25 \$4,905,25 \$4,905,	\$13,937,632 1,256,458 5,250,658 5,250,658 590,566 925,297 925,297 925,297 925,297 925,297 925,297 925,297 925,297	\$71,731,563 6,134,566 1,435,669 1,607,521 6,034,504 5,074,306 5,074,306 5,074,306 1,032,649 1,40,430,521	\$66, \$11,99\$ 7,695,576 -1,995,698 36,381,699 7,060,766 \$,117,539 5,291,661 671,955 129,693,294	\$46,349,776 2,995,649 203,199 12,051,559 1,009,249 2,213,704	\$43,798,666 2,434,644 699,878 10,817,698 905,518 2,083,589	\$137,5%,164 12,025,361 2,360,390 9,960,265 9,355,744 4,360,625 8,792,088	\$130,746,292 11,497,046 2,107,097 52,289,621 6,276,958 4,154,460 6,260,767 925,682	\$4,921,752 509,752 90,636 8,539,636 8,012 1,392 58,575 54,575	\$4,508,259 705,758 77,105 2,289,517 73,599 2,471 581,628 27,087		
Secretary Secret	14:652.178 1-720.001 19:982.102 10:951.171 1-801.757 13:347.784 1.200.977 349.609,610 10:757	15, 604, 699 76, 684, 382 9, 690, 085 4, 164, 820 12, 874, 203 323, 873, 402 56, 784, 309 57, 927, 017 43, 976, 203 25, 275, 177 16, 451, 144	1,295,130 5,268,173 5,21,991 904,576 65,912 28,345,327 4,935,223 5,675,924 4,605,477 2,275,004 1,267,477	1,236,624 164,992 5,930,064 890,664 925,297 925,297 26,994,608	4,134,569 41,607,521 4,007,504 4,957,044 5,674,306 5,674,306 5,322,649 140,430,521	7,825,578 -1,835,632 36,541,639 7,080,766 4,117,555 5,251,681 5,71,955 129,693,294	12,054,959 1,009,249 2,213,704	2,434,644 669,878 10,417,698 905,518 2,083,589	2,360,350 59,960,265 9,355,744 4,360,625 8,792,028	11,897,086 £,107,297 52,289,621 8,276,958 k,154,460 8,260,767 925,882	809,752 90,626 8,539,286 84,012 64,012 98,579 91,981	705,758 77,105 2,249,517 73,994 21,626 27,087	1	
Operating revenues 34 Operating Expenses: Depreciation and sattwoordinary All other mentatemance 5 Commercial expenses Commercial expenses All other operating expenses 1 All other operating expenses 2	57,924,611 57,924,611 51,679,316 46,936,773 26,502,569 19,026,516 4,992,123 19,706,639 236,272,347 113,537,263	56,744,309 57,987,017 43,976,203 25,273,177 16,431,143	28,345,327 4,935,223 5,679,924 4,609,477 2,275,060 1,272,190	4,907,329 5,426,246 4,614,170		1	64,854,745	59,688,457	833,630,591	216,376,559	18,989,576	12,131,643	3	
	1.859		20,476,734	1,255,731 389,560 964,045 19,712,379	16,115,49d 9,939,813 9,251,925 1,450,188 12,574,800 96,627,303	23,367,035 23,868,316 15,291,557 9,570,185 6,753,771 1,366,113 12,455,732 94,658,709	10,797,596 10,775,095 9,293,516 4,957,297 3,074,914 284,152 2,157,107 51,697,677	10,905,886 10,057,578 8,581,580 4,592,133 3,303,788 889,916 2,953,107 41,523,662	38,082,884 \$1,620,035 30,176,491 17,172,190 13,599,029 2,718,187 15,632,960 159,001,714	39,180,186 39,352,134 28,493,307 16,613,620 13,313,230 2,785,589 16,352,884 187,884,950	2,071,912 2,141,977 2,022,445 1,165,399 607,662 179,663 479,785 4,664,803	2,064,717 2,093,173 1,861,902 1,084,993 657,469 170,809 486,017 6,356,100		**************************************
Rent from lease of operating property Rent for lease of operating property Not operating income before tax deduction	113,582,513 40,502,638 73,019,675	95,104,933 1,773 26,505 95,076,801 35,113,079 61,965,122	7,664,593 7,664,593 2,644,467 5,820,106	7,262,429 7,262,429 2,195,323 5,067,106	43,803,218 864 120 43,803,962 14,826,086 26,977,674	35,040,585 981 35,041,535 11,649,614 23,391,917	22,957,066 357 357 357 22,957,066 9,121,746 13,635,318	18,164,595 156 156 18,164,595 7,292,727 10,871,868	74,628,677 1,881 477 74,629,621 26,996,323 44,033,296	60,467,609 1,137 137 60,468,555 21,137,664 39,350,891	4,320,773 - 4,320,773 1,469,340 2,651,433	3,773.543 3,773.543 1,250,601 2,582,982		, Á
Retio of expenses to revenues (%)	67.54	70.64	72.24	73.02	68.61	72.96	64.60	69.57	68.06	73.43	66.74	68.90	1:	
CHANCES IN CAPITAL TYPEC: Instrume during pariod: In "Felophose plant" 2 In "Edupited above" 4 C	20,902,270 291,161 21,666,051	2,419,290 4,400 4 1,663,720	ang,639	968,207	\$,770,752 1,220,700 a 2,845,040	a 5,667,196 a 13,950	6,790,053 \$32,070 \$38,500	2,493,221 4,400 4 31,000	12,310,348 1,652,770 4 2,305,530	a 2,225,768 4,400 a 44,950	1,429,224 4 136,500	247.504		
		rn Region	Southern		North Con		Bouth Con		Mountain			Region	Western I	
Tiens.	1936	1935	1936	1955 1/	1936	1935	1936	1935	1936	1935	1936	1935	1936	1935
Missellessous local service revenues Missellessous toll service revenues Miscellessous toll service revenues Revenues from general services and Licenses Dictional .	\$12,537,925 \$12,314 \$22,190 6,006,305 136,709 \$46,656 67,403	\$12,000,336 262,266 211,225 5,264,706 112,996 772,697 64,599 16,562,667	\$21, \$99,677 1,122,066 312,016 6,547,553 222,721 1,392 1,431,231 109,364	\$20,506,595 964,086 291,386 7,518,223 166,990 2,871 1,318,525 111,686	\$9,186,152 127,779 162,885 3,911,937 126,086 31,181 622,129 89,077	\$6,744.127 136,525 156,525 3,012,363 114,691 29,042 594,239 58,664	\$17,735,845 349,903 363,799 4.074,182 847,799 7,261 1,377,985	\$16,879,690 342,525 374,992 7,114,979 309,592 7,252 1,269,904	\$4, d12, 390 70,611 62, 922 1,976,613 162,517 164 294,263	\$4,525,476 99,970 96,737 1,723,711 182,669 165 266,462 80,153	\$425,379,9%2 \$92,518 \$45,059 7,947,579 736,50% 1,150 532,558 137,852	\$21,685,010 804,557 \$41,207 6,985,485 618,985 1,430 748,306 139,173 31,114,885	\$55.113.789 1,460,791 1,097,695 21,414,266 1,272,706 3,124,525 351,625 63,191,747	\$51, 632, 303 1,323, 623 1,029, 851 18,680, 536 1,186, 131 37, 865 2,898, 911 386, 525 76,602, 333
OFFICATION EXPENSES. Depression on destructinary All other maintenance Traffic expenses Commercial expenses Consortal file and expenses Control office and expenses Control office and expenses	19,997,696 3,846,363 3,302,314 2,974,749 1,810,954 783,966 254,768 986,286	3,391,235 2,601,364 2,796,395 1,257,735 688,541 283,510 998,905 12,179,665	52,967,272 5,516,275 5,444,291 5,001,194 8,576,313 1,555,626 1,555,626 1,556,447 1,466,011 21,798,199	50,694,510 5,455,952 4,699,897 8,382,124 1,346,030	2,359,952 2,693,536 2,680,979 1,142,552 602,587 193,572 492,335 9,765,513	2,709,096 2,311,767 2,618,665 1,891,467 1,062,136 734,639 1,65,005 516,562 9,334,473	26,081,396 4,800,279 4,847,276 4,017,406 2,177,775 1,328,909 372,860 1,011,871 18,192,376	4,735,376 4,061,645 3,736,985 2,009,933 1,256,893 344,690 952,456 17,076,518	7,350,906 1,350,763 1,190,440 1,216,771 756,199 \$11,692 101,652 264,623 5,272,136	6,755,037 1,316,299 1,100,369 1,122,944 1694,921 399,722 93,756 846,316 4,935,949	74,140,475 7,612,476 6,467,740 4,445,732 2,677,744 1,756,671 467,469 22,281,449	5,744,729 5,903,447 4,074,423 2,530,699 1,431,035 450,721 667,550 20,994,794	18,323,452 18,514,992 11,761,086 6,753,866 4,075,899 1,136,989 2,607,666 55,472,478	18,106,17; 13,660,344 10,684,99; 6,377,486 3,773,66; 1,052,17 2,586,73 52,341,73
NAME Find: Ref operating revenues Ref trom lease of operating property Ref from lease of operating property Net operating income before tax Operating income before tax	6,868,340 6,868,340 2,537,418 4,330,922	6,363,162 - 6,363,162 2,307,263 4,075,699	11,169,113 - 11,169,113 4,006,756 7,162,359	10,156,725 - 10,156,725 3,557,444 6,598,641	3,653,449 - 3,653,459 1,366,713 2,464,746	3,374,623 3,374,623 1,174,623 1,174,395 2,200,228	9,929,020 100 15,763 9,913,337 3,074,665 6,636,452	9,117,657 100 27,952 9,090,005 2,973,816 6,116,169	2,076,770 255 2,079,005 909,705 1,169,300	1,819,066 253 - 1,619,321 814,357 1,004,964	11,656,024 303 349 11,657,978 4,566,254 7,331,724	10,189,031 303 362 10,186,972 3,498,963 6,694,009	27,719,275 638 16,132 27,703,779 9,899,557 17,804,222	24,460,799 26,31 26,31 24,432,92 6,417,53 16,015,399
Ratio of expenses to revenues (%)	65.65	65.61	66.08	66.91	72.72	73.95	64.64	65.19	71,72	73.07	65.27	67.41	66.68	66.1
CHROCKE IN CANTAL TYME: Torvesse during period: In "Telephone plent" In "Copies during period: In "Copies during and duri	1,094,079 1,061,589 584,500	926,305	2,523,263 4 1,061,569 3 983,000	1,174,149 4 2,500	968,736 	660,413	1,976,092 <u>a 47,64,511</u>	1,271,292 4 952,300	793,992	462,808 -	2,209,743 29,550,000	1,076,396 a 884,000	5,964,563 <u>a 18,894,511</u>	3,170,90 4 1,636,30



The United States has been subdivided into three districts which have been further subdivided into nine regions as follows:

EMPTURE HISTORY

EMPTURE HISTORY

EMPTURE HISTORY

***EMPTURE HISTORY**

**EMPTURE HISTORY*

EMPTURE HISTORY

**EMPTURE HISTORY*

**EMPTURE H

MEN INGLAND REDICM - This region comprises the following States: Connecticut, Maine, Massachusetts, New Hampahire, Rhods Island, and Vermont, MIDDLE ATLANTIC REGION - This region comprises the following States: Delaware, New Jersey, New York, and Pennsylvania. CREAT LARGE ERRICH - This region comprises the following States: Illinois, Indiana, Michigan, Chio, and Wisconsin.

CHEMAPHARE REDION - This region comprises the following States and Territory: District of Columbia, Maryland, Yinginia, and West Yinginia. SOUTHEASTESS HEBICN - This region comprises the following States: Alabama, Florida, Georgia, Zantucky, Louisiana, Mississippi, North Carolina, South Carolina, and Tennesses.

WESTERN DISTRICT

O U.S. GOVERNMENT PRINTING OFFICE: 1936

NORTH CENTRAL ESCION - This region comprises the following States: Iowa, Missesota, Rebrasko, North Dakota, and South Dakota. SOUTH CENTRAL REDICM - This region comprises the following States: Arkenees, Emmes, Missouri, Oklahoms, and Texas (except El Pago County). MCONTAIN REDION - This region comprises the following States: Arizons, Coloredo, Idaho (south of Calmon River), Montana, Newsda, New Mexico, Texas (21 Fase County), Utah, and Myoning.

PACIFIC SECION - This region comprises the following States: California, Idaho (north of Salmon River), Oregon, and Washington.

d Deficit or other reverse item.

Y Returns in this column reflect adjustments covering estimated refunds.

file:///C)/Users/Dule.Bickel/Downloads/1936.htm[12/2/2015 9:38:20 AM]

TABLE XII.--FEDERAL COMMUNICATIONS COMMISSION


ACCOUNTING, STATISTICAL AND TARIFF DEPT.

OPERATING DATA FROM MONTHLY REPOI_{US} OF TELEGRAPH CARRIERS


Compilations, subject to revision, from reports of revenues and expenses of telegraph, cable, and radiotelegraph carriers, each having annual operate ing revenues of \$50,000 or more.

1.77							POR THE MONTH	OF APRIL, 1936	D 1935.	01 \$10.000 UF 1	-01-2.	
	Revenues from telegraph		Revenues fro	m operations transmission	Contract re	venues Dr.	Total telegrap	ph and cable revenues		ph and cable expenses	Net telograp operating	h and cable revenues
Name of sarrier	1936	1935	1936	1935	1936	1935	1936	1935	1936	1935	1936	1935
Northern Telegraph Co	\$3,610	\$3,499	\$1,525	\$1,520	-		\$5,135	\$5,019	\$3,983	\$3,961	\$1,152	\$1,058
(Land Line System)	1 1.673.579 7.486,132	1/ 1.606.754 2/ 7.007.196	125,959 693,44 6	107,035 571,526 660,061	\$1,988 121,005	\$2,258 115,243	1/ 1.997.550 2/ 7.998.575	2/ 7:233:273	1.751.50d 6,404.847	1,706,703	246,042 1,594,328	206,808 1,379,935
Total - Telegraph Carriers	359,771	356,338	620,932 4,679	5,799	122,993	117,501	10,001,260	9,362,009	8,159,738	7,794,208	1,841,522	1,587,801
Commercial Cable Co. (N.Y. & Limited)	207 704	307,870	92	107		_		307.977	299,157	297,039	65,293	67,098
Commercial Pacific Cable Co French Telegraph Cable Co	64,361	77,851 89,807	206 4,471	3,939	6.842	6,725	327, 416 64, 267 33, 434	77,926	272,665 61,965 34,138 20,646	276,564 62,458 20,343	54,931 2,602 4 704	29,413 15,470 6,678
Mexican Telegraph Co	35,805 26,918 814,579	29,767	10,156	736 10,658	6,842	6,725	27,626 817,893	27,021 26,523 603,586	20,646 666,991	20.345 20.926 679.332	6,780 188,902	124 254
Globe Wireless, Ltd	35,058	26,492	78	26		-	35,136	26,520	26,156	25,384	8,980	3,136
Co. (Celif.)	76,250	A,253	3,410	2,922	-	-	81,690	87,175	74,492	75,714	7,198	11,461
Go. (Del.) Mutual Telephone Co.	70,666	63,432	4,709	3,426] -)	-	75.375	66,656	93,638	86,193	4 18,263	4 19,335
(Wireless Dept Hewaii) Press Wireless, Inc	4,547 34,033 352,676	4 207 29 760	2,930	3,296	=	Ξ.	4,547 34,033 355,606	4,207 29,760 333,604	3,541 30,722	3,696 29,133	1,006 3,311	247
R. C. A. Communications, Inc Radiomarine Corp. of America Southern Radio Corp.	37,515 2,769	330,306 35,033 4,092	41,878	41,033	= = =	Ξ.	79,393 2,789	76,066 4,092	339,179 63,636	315,178 62,865	16,427 15,757	18,426 13,201
Tropical Radio Telegraph Co U. S Liberta Radio Corp.	50.551 4.516	57,464	Ξ	I - E	l - E1	-	50,551 4,516	57,464 5,006	45.066 45.066	5,877 48,129 4,662	4 1,772 5,485 4 223	a 1.785 9.335
Total - Radiotelagraph Carriers	670.631	642,065	53,005	50,707	-	-	725,636	692,772	685,730	656,831	37,906	35.941
Grand total	10,766,531	10,261,147	86A,093	741,446	129,635	124,226	11,542,769	10,678,367	9,534,459	9,130,371	2,008,330	1,747,996
	Net dec	luctions 3/	Operating	r Income	Nenoperati	ing income	Gross	locome	Deducti	one from	Not is	ecome
Name of carrier	1936	1935	1936	1935	1936	1935	1936	1935	1936	1935	1936	1935
Northern Telegraph Co	\$360	\$259	\$792	\$799	\$1.17	\$239	\$909	\$1,036	\$34	. \$33	\$675	\$1,005
(Land Line System)	\$7,500 386,192 434,052	56,666 335,532 392,457	196,542 1,206,136 1,407,470	150,142 1,044,403 1,195,344	3,365 169,356 178,636	2,126 168,103 170,468	201,907 1,377,492 1,580,308	1,212,506 1,365,612	236,118 683,295 919,447	227.531 691.307 918.871	4 34,211 694,197 660,861	4 75.263 521.199 \$46.941
all America Cables, Inc	26,576	84,711	36,715	42,367	11,466	18,704	46,163	61,091	14,476	14,675	33.705	46,216
(N.Y. & Limited)	10,695 1,985	13,402 5,973	* 44,036	16.011 9.497	60,773 17,515	22,960 17,059	104,809	36,971 26,556	105,275	106,677	a 466 14,669	4 67.706 80.646
French Telegraph Cable Co	1,891	1,505	4 2,295	2.173	4,500	4,500	1,905 5,471	2.673	4,798 2,916	4.794 2.916	4 2,593	4,879 1,871
Total - Cable Carriers	44,7621	46,399	64,261	77.855	94,256	63,223	178,537	141,078	130,967	135,172	47,570	5,906 2,811
Machy Radio & Telegraph Co. (Calif.)	4 2,193 4 264	266 7,125	11,173	2,870 4,336	185	25	11,358	4,620	4,116 14,726	78 14.402	7,242 a 6,933	4 9.782
Mackey Sadio & Telegraph Co. [Del.]	935	331	4 19,196	4 19,666	1,473	1,917	4 17.725	4 17 749	32,057	38,100	a 49.782	49,649
Mutual Telephone Co. (Wireless Dont Hawaii)	469	430	557	61	-1		537 8.691	61	-	-	2,537	81
Press Wireless, Inc	620 22,729	17,659	2.691 4 6.302	647 767	45,701	49,539	39,399	50,306	26,712	35,124	10,687	647 15,182
Redicmerine Corp. of America	3,696 26	3,016	12,061 4 1,798 5,498	4 1,609 9,408	4,474	396 4,457	4 1.795 9.972	10,581 4 1,809 13,865	1,716	1,743	4 1.868 8.334	10,581 4 1,614 12,122
Tropical Radio Telegraph Co U. S Liberia Radio Corp Total - Radiotelegraph Carriers	4 13 4 25,959	4 73 169 26,947	4 197	9,408 175 6,994	52,200	56,618	4 197	13,609 175 63,606	\$1,399	63,458	4 17.25	4 19,646
Grand total	504,632	467,803	1,503,698	1,260,193	319,294	290,303	1,622,992	1,570,496	1,131,613	1,137,495	691,179	433,001









b Defixed or other present item.

J. Includes revenues from hispone operations assuming to \$56,50c for April 1926, and \$52,575 for April 1939, respectively.

J. Includes revenues from hispone-cells* assuming to \$979,765 for April 1939, and \$491,797 for April 1939, respectively.

J. Includes "Revenues from hispone-cells* assuming to \$979,765 for April 1939, and \$491,797 for April 1939, respectively.

J. Includes "Revenues from hispone-cells" assuming to \$979,765 for April 1939, and \$491,797 for April 1939, respectively.

J. Includes "Revenues from hispone-cells" assuming to \$970,765 for April 1939, respectively.

FEDERAL COMMUNICATIONS COMMISSION

ACCOUNTING, STATISTICAL, AND TARIFF DEPT.

WASHINITON, D. C.

OPERATING DATA FROM MONTHLY REPORTS OF TELEGRAPH CARRIERS

Compilations, subject to revision, from reports of revenues and expenses of telegraph, cable, and radiotelegraph carriers, each having annual operating revenues of \$50,000 or more.

							FOR THE	POUR MONTHS MADE	WITH APRIL, 1	936 AND 1935.							
	Revenues from	transmission-	Revenues from	n operations repemiesion	Contract re-	vennes-Dr.		aph and cable	Total telegra operating	ph and cable expenses		ph and cable revenues					
Name of carrier	1936	1935	1936	1935	1936	1935	1936	1935	1936	1935	1936	1935					
Northern Telegraph Go	\$14,833	\$14,551	\$6,063	\$6,032		-	\$20,896	\$20,563	\$14,290	\$14,313	\$6,606 %0.672	\$6,270 407,588					
(Land Line System)	2/ 28,546,800	1/ 6,792,260 2/ 26,464,710 33,271,521	471,190 2,610,003 3,087,256	398,568 2,266,442 2,671,042	\$7,261 451,240 458,501	\$7,248 418,714 425,962	2/ 30,705,945 36,705,963 38,264,464	1/ 7,183,580 2/ 28,312,438 35,516,601	6,997,073 25,288,930 32,300,293	6,775,992 24,004,870 30,795,175	5,416,633 5,964,111	4,307,568 4,721,426					
All America Cables, Inc	1,511,007	1,479,156	20,496	25,201	-	-	1,531,503	1,504,357	1,179,900	1,180,667	351,603	323,690	SERBLARY OF MONTHLY	REPORTS OF LAR	SE TELEPHONE CA	er in es	
(K.Y. & Limited) Commercial Pacific Cable Co. French Telegraph Cable Co. Mexican Telegraph Co. Total - Cable Carriers	150,653 116,724	1,265,852 352,466 122,558 104,031 3,324,063	6,038 752 10,548 2,999 42,833	2,869 361 8,195 2,843 39,469	28,622 28,622	28,656 28,656	1,415,642 283,948 132,779 119,723 3,463,595	1,266,721 352,427 102,097 106,674 3,334,676	1,123,074 243,652 95,177 61,802 2,723,605	1,127,951 243,030 76,174 84,597 2,712,419	292,568 40,296 37,602 37,921 759,990	140,770 109,797 25,923 22,277 622,457	Compilations, sub	lect to revisi	on. from report	n of	
Globe Wireless, Ltd	142,812	109,687	994	620	-	-	143,606	110,507	110,124	92,231	33,682	18,276		April,	1936	April, 1	935
Co. (Celif.) Mackay Radio & Telegraph Co. (Del.)	310,248 282,596	313,202 242,994	13,021	11,101	_	-	323,269 301,010	324,303 256,954	296,755 376,208	303,174 350,934	26,514 4 75,198	21,129	Item	Total Operating	Amounts Appl. to Respondents	Total Operating	Amounts Appl. to Respondents
Mutual Telephone Co. (Wireless Dept Hawaii) Press Wireless, Inc.	17,664	16,418	-		. =	=	17,664	16,418 114,790	14,780 121,989	14,979 110,636	2,884 15,090	1,439		Revenues	Telegraph Operations 1/	Revenues	Telegraph Operations 1/
R. C. A. Communications, Inc. Radiomarine Corp. of America Southern Redio Corp. Tropical Radio Telegraph Co.	1,468,720 145,302 12,509 258,511	1,331,428 132,583 15,574 233,006	12,265	11,632 161,464	=		1,480,988 324,675 12,509 258,511	1,343,260 294,067 15,574 233,006 21,101	1,339,297 254,061 18,468 191,785 16,762	1,238,974 246,701 23,766 189,191 18,636	141,691 70,614 4 5,959 66,786 4 266	104,286 47,366 4 5,192 43,815 2,465	OPERATING REVENUES: Subscribers' station revenues Public telephone revenues	\$51,679,143 3,649,793 904,321	\$10,687 209,069	\$49,278,361 3,408,672 627,461	\$8,084 203,670
U. S Liberia Redio Corp	2,793,937	21,101 2,530,783 39,126,367	224,070 3,354,159	199,197 2,909,706	467.183	454.61 <i>8</i>	3,018,007	8,789,980 \$1,581,457	2,742,229	2,589,282	6,999,879	140,758 5,484,641	Miscellaneous local service revenues Message tolls	22,608,568 2,691,320	1,319,719	20,026,511 2,354,655	311,590 1,168,608
									1				Sundry miscellaneous revenues	1,089,089 3,213,426	1,920	1,007,475 3,077,689 316,677	1.352
	Net dec	luction# 3/	Operatio	ng income	Nonoperati	ing income	Gross	income	Deduction gross	ne from	Net i	ncome	Uncollectible operating revenues - Dr Total	85,773,145	1,987,594	79,663,547	1,690,570
Name of carrier	1936	1935	Operation 1936	1935	Nonoperati	ng income 1935	1936	1935	1936	ne from income	Net 1	1935	Uncollectible operating revenues - Dr Total	65,773,145	1,987,594	79,663.547	1,690,570
Northern Telegraph Co	1936 \$1,600 190,000 1,530,968	1935 \$1,335 226,666	1936 \$5,006	1935 \$4,935 160,988	1936 \$486 10,307	1935 \$620	1936 \$5,492 361,179 4,408,902	1935 \$5,755 184,578	1936 \$136	1935 \$131	1936 \$5,356 4 576,861 1,656,885	1935 \$5,624	Uncollectible operating revenues - Dr Total	65,773,145	1,987,594	79,663.547	1,690,570
Northern Telegraph Co	1936 \$1,600 190,000 1,530,968 1,722,562	1935 \$1,335	1936 \$5,006	1935 \$4.935	1936 \$486	1935	1936 \$5,492	1935 \$5,755	1936 \$136	1935	1936 \$5,356	1935	Total Item Item GPRATING REVENUES:	65,773,145 1936 Oumule Total Operating Revenues	1,987,594 tive Figures Amounts Appl. to Respondents' Telegraph Operations 1/	79,663,547 1935 Cumula Total Operating Revenues 2/	1,690,570 tive Figures Amounts Appl. to Respondents' Telegraph Operations 1/
Northern Telegraph Co	1936 \$1,600 190,000 1,550,962 1,722,962 114,114 42,408 13,199 7,090 5,637	1935 \$1,335 226,666 1,331,475 1,559,476	1936 \$5,006 350,872 3,885,671 4,241,549	1935 \$4,935 160,988 2,976,093 3,161,950	1936 \$446 10,307 523,231 534,024	1935 \$420 3,656 520,650 525,126	1936 \$5,492 361,179 \$,408,902 \$775.973 310,643 373,775 65,203 \$4, 712	1935 \$5,755 184,578 3,496,743 3,687,076	1936 \$136 \$10,040 2,750,019 3,690,195	1935 \$131 903,147 2,771,444 3,674,722	1936 \$5,356 a 578,861 1,658,863 1,085,378	1935 \$5,624 <u>4 718,569</u> 725,299 12,354	Total Item OPMATIO STREET OPMATIO STREET OPMATIO STREET Thilis talephone revenue Histolianeous local series revenue Histolianeous tale series revenue Histolianeous tale series revenue	65,773,145 1936 Ounule Total Operating Revenues \$205,795,197 14,491,345 3,971,360 87,221,202 10,781,799	1,987,594 tive Figures Amounts Appl. to Respondents' Telegraph	79,663,547 1935 Oumile Total Operating Revenues 2/ \$195,195,599 13,665,705 3,274,257 76,314,267 9,564,822	1,690,570 tive Figures Amounts Appl. to Respondents' Telegraph
Ministern thisgraph Co. Postal Thisgraph Co. (Lead line System) Total Co. (Lead line System) Total Thisgraph Castle Co. (Total Thisgraph Co. (Total Thisgrap	1936 \$1,600 190,000 1,550,962 1,722,762 114,114 \$2,408 13,199 7,090 5,577 162,648	1935 \$1,335 226,666 1,331,475 1,559,476 96,876 25,522 1,949 3,233 167,108	1936 \$5,006 350,872 3,885,671 4,241,599 237,489 250,160 27,037 30,512 32,084 577,382 30,282	1935 \$4,935 160,982 2,976,093 3,161,950 824,812 87,284 85,275 20,974 19,034 135,349	1936 \$446 10,307 523,231 534,024 73,354 123,615 59,106 18,000 274,075	1935 \$620 3,696 500,650 525,126 74,151 132,050 60,142 18,000 1,022 285,665	1936 \$5,492 361,179 4,406,902 4,779,573 310,683 373,777 66,203 46,512 32,068 651,817 30,578	1935 19,759 14,578 3,496,743 3,687,076 294,963 21,9,294 145,717 36,976 20,666 721,014 17,814	\$7000 \$136 \$4136 940,040 2,759,019 3,690,195 57,601 \$20,031 9,220 19,192 11,666 517,710	1935 \$131 903,187 2,771,1844 3,674,722 62,026 \$25,367 16,121 11,666 538,355 119	1936 \$5,356 4 578,461 1,658,865 1,685,378 253,282 4 46,256 76,985 29,320 20,318 333,707 26,374	1935 \$5,624 4,714,569 725,639 12,394 236,937 4,206,073 127,796 4,400 166,699 17,295	Total Tion OPEACHDO DYNAME This talephone revenue Histolianous local series revenue Histolianous toll series revenue Miscolianous toll series revenue Bondry miscolianous provenue Bondry miscolianous provenue	85,773,145 1936 Onmule Total Operating Novembes \$205,795,197 14,491,345 37,271,360 87,221,202 10,751,709 12,899,448 1,130,708	1,987,598 tire Figures Amounts Appl. to Respondents' Telegraph Operations 1/ \$\$20,769 \$\$20,722 1,710,205 5,373,630	79,665,547 1935 Oumule Total Operating Revenues 2/ \$195,195,599 13,685,705 3,274,237 76,314,287 9,568,622 \$162,405 12,099,206 1,294,803	1,690,570 tive Figures Amounts Amounts Appl. to Respondents Telegraph Operations 1,767,616 1,120,136 4,772,263
Marthern telegraph Co. Pontal Telegraph Co. Lland line System) All America Gables, Inc. Occupant Control of Co. (Nr. & Limited) (Nr. & Limited) French Telegraph Control of Commercial College Co. (Nr. & Limited) Commercial College Coll	1936 \$1,600 190,000 1,550,962 1,722,962 114,114 \$2,406 33,199 5,637 162,648 3,440 3,966	1935 \$1,335 226,666 1,331,475 1,532,476 96,876 23,286 24,522 24,522 24,523 187,108 929 9,760	1956 \$5,006 350,672 \$,855,672 \$,855,672 \$37,489 \$50,160 \$7,032 \$32,086 \$77,382 \$37,382 \$37,382 \$37,382	1935 \$\delta^4,935 160,982 2,976,993 3,163,990 224,412 67,284 65,676 19,084 \delta5,389 17,347 11,369	1936 \$446 10,307 523,231 534,024 73,354 123,615 59,106 18,000 274,075 336 1,415	1939 \$450 3,556 500,559 525,126 74,151 132,070 60,162 1,022 245,665 67 1,364	1936 #5, 492 361, 179 4, 408, 502 4, 775, 573 310, 883 373, 775 86, 502 32, 684 851, 417 30, 576 23, 963	1935 \$5,755 184,576 3,696,743 3,697,076 298,963 219,294 145,777 20,506 721,014 17,814 12,733	1936 \$10,040 2,759,019 3,690,195 577,601 \$20,031 9,220 19,192 11,666 527,710 \$4,204 58,909	1935 \$131. 903.187 2,771.884 2,777.884 7,772.887 62.086 \$25,367 16,187 131.666 938.355 119 56,822	1936 \$5,356 4.576,461 1,656,878 293,2842 4.66,256 76,985 290,216 200,216 333,707 26,374 4.34,946	1935 \$5,624 6,714,566 (85,835 18,534 256,937 6,206,937 197,799 197,799 14,400 166,639 17,895 6,440 17,895 6,440	Total Trans GPRATIO REPORTS: EDUCTORS SELECTION DEVELOPMENT TOTAL TOTAL	65,775,145 1936 Onmile Total Operating Revenues 4205,795,197 14,491,345 5,771,560 67,221,202 10,761,709 4,396,146 13,100,763 13,100,763	1,987,594 tive Figures Amounts Amounts Ampl. to Bespondents Telegraph Operations J \$42,769 \$20,782 1,710,205 5,373,630	79,865,947 1935 Cumile Total Total Revenues 2/ \$195,195,359 13,685,705 3,274,237 76,314,237 76,324,237 12,058,822 4,162,93,206 11,93,414	1,690,570 tive Figures Amounts Ampl. to Respondents' Telegraph Operations 1/ #30,561 787,518 1,120,186
Monthsow Twisgraph Co. Pontal Theograph Co. Linal Line System Co. Linal Line System Co. Line	1936 \$1,600 190,000 1,702,502 114,114 42,403 13,199 7,007 168,648 3,440 3,966 2,408	1935 \$1,335 226,666 1,331,475 1,259,476 95,576 25,266 2	1956 \$5,006 350,872 3,655,671 4,651,591 237,489 290,160 27,970 30,502 30,502 30,502 27,382 30,602 27,382 30,602 22,586 4 77,606	1935 \$4,935 160,982 2,976,093 3,161,950 824,812 87,284 85,275 20,974 19,034 135,349	1936 \$446 10,307 523,231 534,024 73,354 123,615 59,106 18,000 274,075	1935 \$620 3,696 500,650 525,126 74,151 132,050 60,142 18,000 1,022 285,665	1936 \$5,492 361,179 4,406,902 4,779,573 310,683 373,777 66,203 46,512 32,068 651,817 30,578	1935 \$7,755 164,576 3,467,076 294,963 145,747 20,066 721,016 17,318 12,733 6 53,245 4 176	\$7000 \$136 \$4136 940,040 2,759,019 3,690,195 57,601 \$20,031 9,220 19,192 11,666 517,710	1935 \$131 903,187 2,771,1844 3,674,722 62,026 \$25,367 16,121 11,666 538,355 119	1936 \$7,356 6.574,661 1,654,863 1,669,378 293,882 6.16,596 76,596 50,204 303,707 26,374 4.26,596 4.26,596	1935 47,624 6,714,556 121,534 256,937 6,000,073 121,736 14,000 146,00	Total Tion OPEACHDO DYNAME This talephone revenue Histolianous local series revenue Histolianous toll series revenue Miscolianous toll series revenue Bondry miscolianous provenue Bondry miscolianous provenue	65,775,145 1956 Onemia Total Total Revenues \$205,795,197 19,795,295 27,795,295 20,781,202 10,781,202 10,781,995 11,50,406 11,150,94,406 11,150,94,406 336,026,026	1,987,594 tive Figures Amounts Amount	79,863,947 1935 Oumile Total Operating Newmon 2/ \$195,195,599 13,695,795 3,294,297 76,314,287 76,314,287 12,09,206 1,294,803 212,963,912	1,690,570 tive Figures Amounts Amounts Appl. to Respondents Telegraph Operations 1,767,616 1,120,136 4,772,263
Morthurn Talegraph Co. Postal Talegraph Co. Lind Line System Co. Lind Line System Co. Lind Line System Co. Line	1936 \$1,600 190,000 1,750,962 1,766,962 1,766,962 3,160 1,760,962 1,760,963 1,760,964 1,7	3935 \$1,339 226,666 1,331,479 1,599,476 25,522 4,949 3,232 167,104 99,760 515 515 639 66,392	1956 \$5,006 350,672 \$,650,671 \$,850,672 \$2,851,599 251,160 27,097 30,512 30,082 22,946 477,606 1,171 12,177 12,277 12,277	1935 ##-935 160 - 988 2.976.093 3.161.990 224,612 25,275 20.974 13.044 17.347 11.369 4 94.409 4 176.25	1936 \$466 10,307 525,271 534,024 73,394 123,615 59,106 274,075 336 1,415 6,149	1995 \$450 3,696 580,695 585,126 74,151 132,090 60,442 11,000 245,665 67 1,364 11,150	1996 \$5, 492 \$61, 179 \$ 1, 606, 200 \$ 1775, 573 \$ 210, 687 \$ 220, 687 \$ 23, 965 \$ 1, 121 \$ 23, 965 \$ 1, 121 \$ 121, 127 \$ 121, 121 \$ 121, 127 \$ 121, 121 \$ 121, 127 \$	1935 \$5,755 184,574 3,667,076 294,963 219,984 210,066 721,014 12,733 4 53,245 4 1,735	\$1956 \$136 \$10,0ko \$799.109 3,690.195 57.601 \$20,031 9,220 19,192 11,666 537,710 \$4,208 54,909 139,564	1935 \$131. 903.187 2,771.884 2,777.884 7,772.887 62.086 \$25,367 16,187 131.666 938.355 119 56,822	1936 \$7,356 1,654,365 1,065,376 855,882 4 46,296 29,360 20,418 333,70 26,378 4 296,961 12,170 12,170 12,170 12,170 15,178	1995 \$5,624 67,715,569 121,595 205,937 121,795 121,795 131,795 141,069 141,069 151,756 171,759 171,759	Total Item OPEATION DEFENCE: Entertweet pata to revenue Entertweet pata to revenue Miscallaneous local nervine revenue Miscallaneous total service revenue Mescallaneous total service revenue Mescallaneous total service and Omnity miscallaneous revenue Total **J.** Belfasts colly items which nev.	65,775,145 1956 Onemia Total Total Revenues \$205,795,197 19,795,295 27,795,295 20,781,202 10,781,202 10,781,995 11,50,406 11,150,94,406 11,150,94,406 336,026,026	1,987,594 tive Figures Amounts Amount	79,863,947 1935 Oumile Total Operating Newmon 2/ \$195,195,599 13,695,795 3,294,297 76,314,287 76,314,287 12,09,206 1,294,803 212,963,912	1,690,570 tive Figures Amounts Amounts Appl. to Respondents Telegraph Operations 1,767,616 1,120,136 4,772,263
Northern twispensh Co. Postal Theograph Co. Lind Line System Co. Lind Line System Co. Lind Line System Co. Lind Line System Co. Line Co. L	1936 \$1,600 190,000 1,700,966 1,700,966 1,14,114 12,40d 13,199 7,090 9,400 3,966 2,408 2,408 1,400 1,400 1,400 1,400 1,400 1,400 1,400 1,400 1,500 1,400 1,500 1	1935 \$1,339 226,666 1,331,479 1,539,476 25,522 1,943 187,108 29,760 9,760 9,760 1,615 66,600 11,500 1,760 11,500 1	1956 \$5,006 350,672 \$,656,671 \$,541,549 207,140 207	1935 \$\frac{4}{3}, 395 2.976,093 3,161,990 223,161,990 224,161,990 247,284,697 250,974 19,044 19,044 17,347 11,369 4,362 4,362 54,290 54,290	1936 \$466 10,307 505,237 534,024 73,354 123,615 59,106 14,005 274,075 336 1,415 6,149	1995 \$450 \$20,696 \$20,126 74,131 102,090 10,020 245,665 11,150 11,150	1996 \$5, 492 \$61, 179 \$1, 604, 595 \$1,775, 573 \$10, 683 \$175, 775 \$44, 732 \$2, 985 \$51, 1417 \$23, 963 \$47, 1427 \$1, 177	1935 \$7,755 184,576 2,966,733 3,687,076 294,966 202,686 721,014 17,214 12,733 4 53,245 4 1,246	\$1936 \$136 \$136,040 \$2,759,019 \$3,659,139 \$7,601 \$20,031 \$9,220 \$11,656 \$17,710 \$4,804 \$4,909 \$139,564	1935 1935 203,127 2071,124 3,678,722 60,086 16,121 19,176 11,1666 204,259 119 56,428	1956 \$7,356 1,656,865 1,656,865 1,059,376 253,865 253,865 253,876 253,876 253,876 26,326 26	1995 \$5,624 47,625 47,15,559 12,795 256,937 12,795 12,795 14,699 141,099 141,099 141,099 141,099 141,099 151,195	Total Item OPEATION DEFENCE: Entertweet pata to revenue Entertweet pata to revenue Miscallaneous local nervine revenue Miscallaneous total service revenue Mescallaneous total service revenue Mescallaneous total service and Omnity miscallaneous revenue Total **J.** Belfasts colly items which nev.	65,775,145 1956 Onemia Total Total Revenues \$205,795,197 19,795,295 27,795,295 20,781,202 10,781,202 10,781,995 11,50,406 11,150,94,406 11,150,94,406 336,026,026	1,987,594 tive Figures Amounts Amount	79,863,947 1935 Oumile Total Operating Newmon 2/ \$195,195,599 13,695,795 3,294,297 76,314,287 76,314,287 12,09,206 1,294,803 212,963,912	1,690,570 tive Figures Amounts Amounts Appl. to Respondents Telegraph Operations 1,767,616 1,120,136 4,772,263
Ministern thisgraph Co. Postal Thisgraph Co. [Land line System) Total The Engage Co. [Land line System) Total The Language Construct Total The Language Construct All America Gables. Inc. Commercial Tentific Gable Co. Commercial Tentific Gable Co. Total Tentific Tentific Gable Co. Total Tentific	1936 \$1,600 1,900,000 1,900,000 1,702,502 114,114 102,400 1,700 1,607	3935 \$1,335 206,666 1,255,1476 96,676 22,266 24,542 3,233 167,103 929 9,760 915 1,645 66,676 66,676 11,304	1956 \$5,006 350,572 \$4,850,673 \$2,841,799 250,150 27,997 30,5126 977,382 22,986 677,696 11,771 12,177 14,	1935 \$\frac{\psi}{2}, \psi_1 \text{ (30, 39)} \\ 2.976.093 \\ 5.161.990 \\ 2.976.093 \\ 5.161.990 \\ 2.976.093 \\ 4.7.284 \\ 4.7.284 \\ 4.7.284 \\ 4.7.284 \\ 5.284 \\ 5.284 \\ 5.284 \\ 5.284 \\ 5.284 \\ 5.284 \\ 5.284 \\ 5.284 \\ 5.284 \\ 5.284 \\ 5.284 \\ 5.284 \\ 5.284 \\ 5.284 \\ 5.284 \\ 5.284 \\ 6.685 \\ 6.685	1936 10,307 207,221	1995 \$450 3,696 \$20,525,126 74,151 132,050 160,142 14,000 12,504 11,150 11,150 1,727 174,3,15	1996 \$5, 492 \$61,179 \$1,061,279 \$1,775,573 \$10,277 \$1	1935 \$5,705 184,576 25,667,076 264,963 219,934 1145,777 246,976 271,014 12,733 4 63,245 4 176 216,024 217,014 12,733	\$1956 \$136 \$10,0kn \$7,00,019 \$1,690,139 \$1,690,139 \$1,100	1935 \$131 \$05,137 2,77,184 5,678,722 66,006 10,131 19,176 11,665 12,176 13,4,595 14,466 7,70	1956 \$9,356 \$9,356 6 976,661 1,656,685 1,669,376 255,386 2	1995 \$5,624 47,14,569 121,595 256,937 4,000 16,639 11,395 4,100 16,639 11,384 4,100 11,385 6,139 11,385	Total Item OPEATION DEFENCE: Entertweet pata to revenue Entertweet pata to revenue Miscallaneous local nervine revenue Miscallaneous total service revenue Mescallaneous total service revenue Mescallaneous total service and Omnity miscallaneous revenue Total **J.** Belfasts colly items which nev.	65,775,145 1956 Onemia Total Total Revenues \$205,795,197 19,795,295 27,795,295 20,781,202 10,781,202 10,781,995 11,50,406 11,150,94,406 11,150,94,406 336,026,026	1,987,594 tive Figures Amounts Amount	79,863,947 1935 Oumile Total Operating Newmon 2/ \$195,195,599 13,695,795 3,294,297 76,314,287 76,314,287 12,09,206 1,294,803 212,963,912	1,690,570 tive Figures Amounts Amounts Appl. to Respondents' Telegreph Operations 1/ \$30,561 787,618 1,120,186 4,772,264

Includes revenues from telephone operations amounting to \$222,949 for period in 1936, and \$202,855 for period in 1935, respectively.

Includes "Revenues from telephone operations amounting to \$2,005,001 for period in 1936, and \$1,255,155 for period in 1935, respectively.

Includes "Net revenues from the contraction and deductions for "Monoclieting period in 1936, and \$1,255,155 for period in 1935, respectively.

Includes "Net revenues from the contraction and deductions for "Monoclieting period in 1936, and \$1,255,155 for period in 1935, respectively.

Includes "Networks from the contraction and the

Insert between pages 110 and 111:

C)/Users/Dule.Bickel/Downloads/1936.htm[12/2/2015 9:38:20 AM

CHART SHOWING THE MURBER OF TELEPHONES IN SERVICE IN THE UNITED STITES AND ON REPORTS RECEIVED PROM LARGE TELEPHONE CARRIERS REPORTING TO THE MURBER OF TELEPHONES IN SERVICE IN THE UNITED STITES. AND ON REPORTS RECEIVED PROM LARGE TELEPHONE CARRIERS REPORTING TO THE MURBER OF THE MURBER OF THE PROMISE TO MAKE 1995. AND TO THE PER FED. UNAL COMMUNICATIONS COMMUNICATIONS COMMUNICATIONS.

