



Wireless Communication and Applications Above 100 GHz: Opportunities and Challenges for 6G and Beyond

Theodore (Ted) S. Rappaport NYU WIRELESS

for

Federal Communications Commission

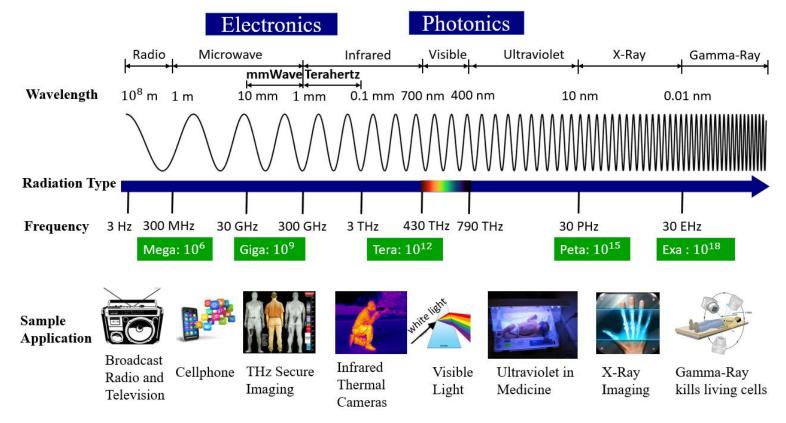
March 15, 2019

This work is supported by the NYU WIRELESS Industrial Affiliate Program and National Science Foundation (NSF) (Award Number: 1702967, 1731290 1555332, 1302336, and 1320472).

Electromagnetic Spectrum & Applications

TANDON SCHOOL



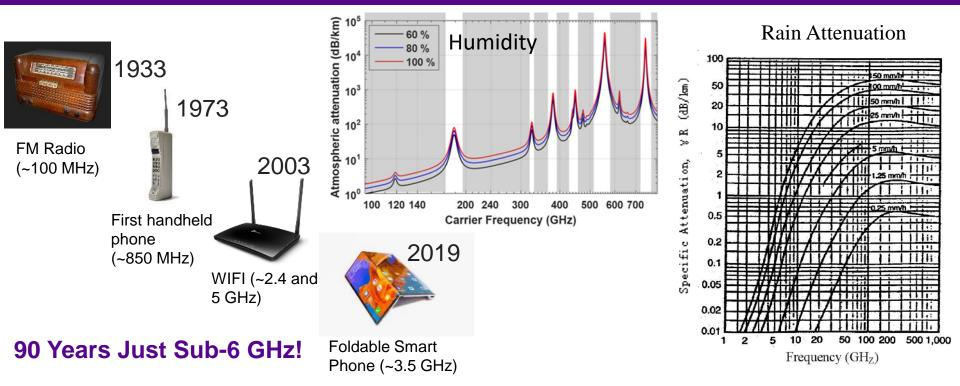


[1] T. S. Rappaport, Y. Xing, O. Kanhere, S. Ju, A. Alkhateeb, G. C. Trichopoulos, A. Madanayake, S. Mandal, "Wireless Communications and Applications Above 100 GHz: Opportunities and Challenges for 6G and Beyond (Invited)," IEEE ACCESS, submitted Feb. 2019.



Evolution of Wireless Technologies





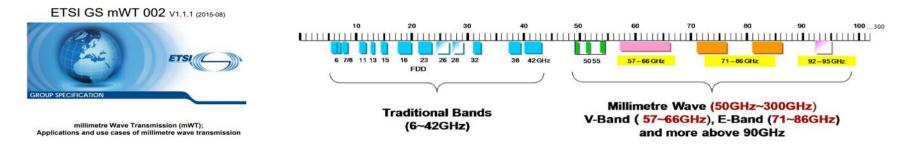
[2] T. S. Rappaport *et al.* "State of the art in 60-GHz integrated circuits and systems for wireless communications," Proceedings of the IEEE, vol. 99, no. 8, pp. 1390–1436, Aug. 2011.

[3] Q. Zhao and J. Li, "Rain attenuation in millimeter wave ranges," in Proc. IEEE Int. Symp. Antennas, Propag. EM Theory, Oct. 2006, pp. 1–4.
[4] mmWave Coalition's NTIA Comments, Filed Jan. 2019. <u>http://mmwavecoalition.org/mmwave-coalition-millimeter-waves/mmwave-coalitions-ntia-comments/</u>
[20] L. Marte el. "Channel and article and article attention for independent principal links." APL Phytonics and 2 and 5 and 1 and 2019.





Europe: ETSI ISG mWT: studying applications/use cases of millimeter wave spectrum (50 GHz - 300 GHz).



ITU-R: WRC-19 Agenda Item 1.15 will identify applications in the frequency range 275–450 GHz, in accordance with Resolution 767 (WRC-15).



TANDON SCHOOL



Asia-Pacific Telecommunity (APT) 275–1000 GHz

European Conference of Postal and Telecommunications Administrations (CEPT) 275-1000 GHz WRC-15





mmWave & THz Applications—the potential for 6G [1]			
Wireless Cognition	Robotic Control [27, 28] Drone Fleet Control [27]		
Sensing	Air quality detection [5] Personal health monitoring system [6] Gesture detection and touchless smartphones [7] Explosive detection and gas sensing [8]		
Imaging	See in the dark (mmWave Camera) [9] High-definition video resolution radar [10] Terahertz security body scan [11]		
Communication	Vireless fiber for backhaul [12] ntra-device radio communication [13] Connectivity in data centers [14] nformation shower (100 Gbps) [15]		
Positioning	Centimeter-level Positioning [9,16]		

[1] T. S. Rappaport, Y. Xing, O. Kanhere, S. Ju, A. Alkhateeb, G. C. Trichopoulos, A. Madanayake, S. Mandal, "Wireless Communications and Applications Above 100 GHz: Opportunities and Challenges for 6G and Beyond (Invited)," IEEE ACCESS, submitted Feb. 2019.



Wireless Cognition





Autonomous cars

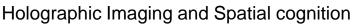


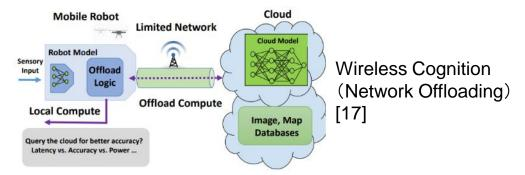
Drones Deliver



Robotics







https://www.independent.co.uk/life-style/gadgets-and-tech/driverless-cars-travel-technology-government-control-autonomous-cars-a8413301.html https://smallbiztrends.com/2016/03/delivery-drones-grounded-by-faa.html https://www.arabianbusiness.com/technology/397057-ai-to-add-182bn-to-uae-economy-by-2035

[17] Chinchali S. et. al., Network Offloading Policies for Cloud Robotics: a Learning-based Approach. arXiv preprint arXiv:1902.05703. 2019 Feb 15.

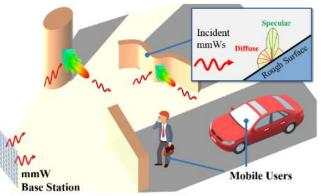






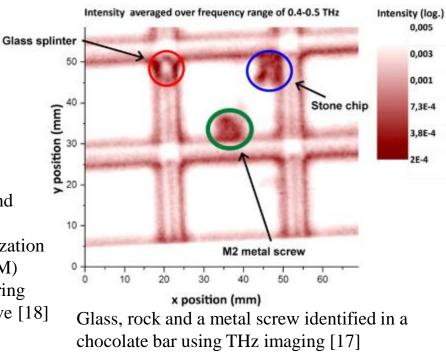
TANDON SCHOOL

Body scanner using THz imaging to detect explosives [1]



mmWave imaging and communications for Simultaneous Localization And Mapping (SLAM) exploiting the scattering properties at mmWave [18]

Plot of THz intensity (proportional to the square of amplitude)



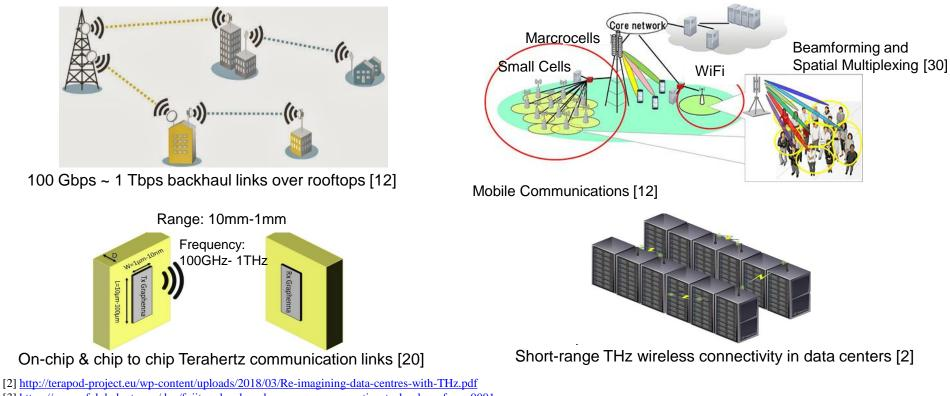
[1] http://terasense.com/products/body-scanner/

[17] C. Jördens, F. Rutz, M. Koch: Quality Assurance of Chocolate Products with Terahertz Imaging; European Conference on Non-Destructive Testing, 2006 – Poster 67
 [18] M. Aladsani, A. Alkhateeb, and G. C. Trichopoulos, "Leveraging mmWave Imaging and Communications for Simultaneous Localization and Mapping," International Conference on Acoustics, Speech, and Signal Processing (ICASSP), Brighton, UK, May 2019.



Wireless Communications





- [3] https://www.rfglobalnet.com/doc/fujitsu-develops-low-power-consumption-technology-for-g-0001
- [12] T. S. Rappaport, et al., "Overview of millimeter wave communications for fifth-generation (5G) wireless networks-with a focus on propagation models," IEEE Trans. on Ant. and Prop., vol. 65, no. 12, pp. 6213–6230, Dec. 2017.
- [20] S. Abadal, A. Marruedo, et al., "Opportunistic Beamforming in Wireless Network-on-Chip", in Proceedings of the ISCAS '19, Sapporo, Japan, May 2019.
- [30] S. Sun et al. "MIMO for millimeter-wave wireless communications: beamforming, spatial multiplexing, or both?," in IEEE Comm. Magazine, vol. 52, no. 12, pp. 110-121, De. 2014.



140 GHz Broadband Channel Sounder at NYU WIRELESS



140 GHz broadband channel sounder demo

Conducting measurements [21]



[21] Y. Xing and T. S. Rappaport, "Propagation Measurement System and approach at 140 GHz- Moving to 6G and Above 100 GHz," IEEE 2018 Global Communications Conference, Dec. 2018, pp. 1–6.

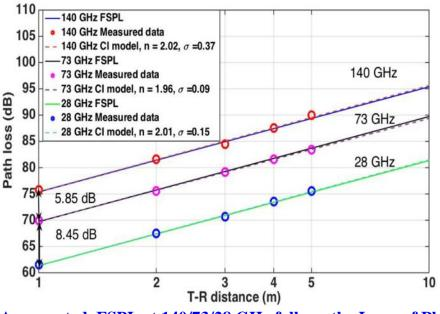


NYU WIRELESS 140 GHz Channel Sounder and Free Space Path Loss at 28, 73, 140 GHz

NYU 140 GHz Channel Sounder System

Description	Specification	
LO Frequency	22.5 GHz ×6 = 135 GHz	
IF Frequency	5-9 GHz (4 GHz bandwidth)	
RF Frequency	140-144 GHz	
Upconverter IF input	-5 dBm typically 10 dBm (damage limit)	
Downconverter RF input	-15 dBm typically 0 dBm (damage limit)	
TX output power	0 dBm	
Antenna Gain	25 dBi / 27 dBi	
Antenna HPBW	10º / 8º	
Antenna Polarization	Vertical / Horizontal	

FSPL verifications following the proposed method at 28, 73, and 140 GHz [23] (after removing antenna gains)



As expected, FSPL at 140/73/28 GHz follows the Laws of Physics and satisfies Friis' equations with antenna gains removed.

[23] Y. Xing, O. Kanhere, S. Ju, T. S. Rappaport, G. R. MacCartney Jr., "Verification and calibration of antenna cross-polarization discrimination and penetration loss for millimeter wave communications," 2018 IEEE 88th Vehicular Technology Conference, Aug. 2018, pp. 1–6.



Power Levels and Penetration Loss Following the Proposed Methods at 28, 73, and 140 GHz



(dB)

3.60

3.90

6.80

7.70

7.10

10.06

8.24

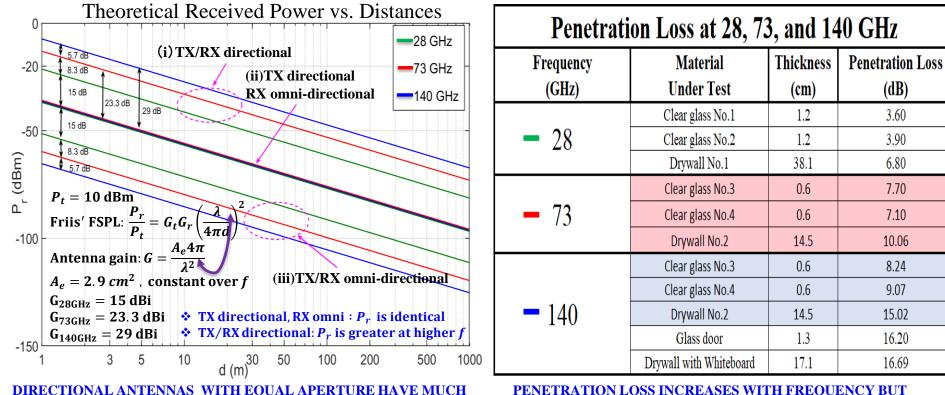
9.07

15.02

16.20

16.69

THE AMOUNT OF LOSS IS DEPENDENT ON THE MATERIAL [21]



DIRECTIONAL ANTENNAS WITH EQUAL APERTURE HAVE MUCH LESS PATH LOSS AT HIGHER FERQUENCIES ([24] Ch.3 Page 104) !!!

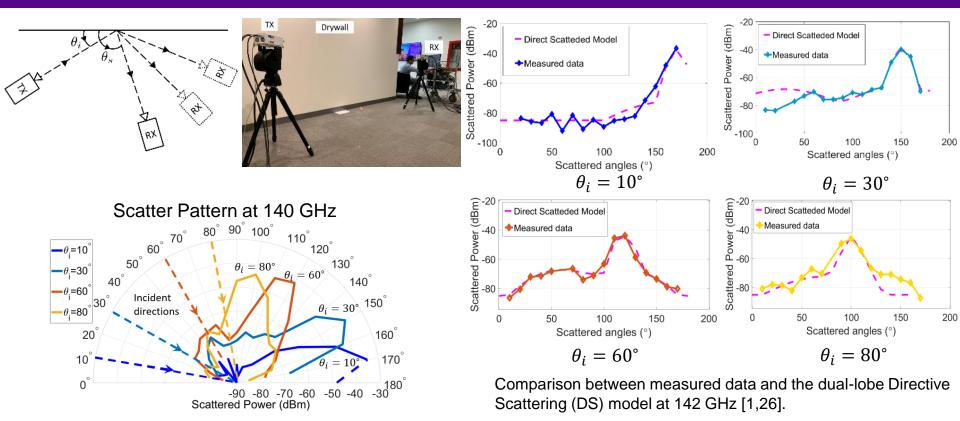
[24] T. S. Rappaport, et. al., "Millimeter Wave Wireless Communications," Pearson/Prentice Hall c. 2015.

[21] Y. Xing and T. S. Rappaport, "Propagation Measurement System and Approach at 140 GHz-Moving to 6G and Above 100 GHz," in IEEE 2018 Global Communications Conference, Dec. 2018, pp. 1-6.



Scattering Measurements at 140 GHz





[1] T. S. Rappaport, Y. Xing, O. Kanhere, S. Ju, A. Alkhateeb, G. C. Trichopoulos, A. Madanayake, S. Mandal, "Wireless Communications and Applications Above 100 GHz: Opportunities and Challenges for 6G and Beyond (Invited)," IEEE ACCESS, submitted Feb. 2019.

[26] S. Ju et al., "Scattering Mechanisms and Modeling for Terahertz Wireless Communications," 2019 IEEE International Conference on Communications, May. 2019, pp. 1–7.





Penetration Loss at 28, 73, and 140 GHz					
Frequency	Material	Thickness	Penetration Loss		
(GHz)	Under Test	(cm)	(dB)		
- 28	Clear glass No.1	1.2	3.60		
	Clear glass No.2	1.2	3.90		
	Drywall No.1	38.1	6.80		
— 73	Clear glass No.3	0.6	7.70		
	Clear glass No.4	0.6	7.10		
	Drywall No.2	14.5	10.06		
- 140	Clear glass No.3	0.6	8.24		
	Clear glass No.4	0.6	9.07		
	Drywall No.2	14.5	15.02		
	Glass door	1.3	16.20		
	Drywall with Whiteboard	17.1	1 6.69		

Penetration loss increases with frequency but the amount of loss is dependent on the material.

Penetration loss is constant over T-R separation distances for co-polarized antennas.

13

[21] Y. Xing and T. S. Rappaport, "Propagation Measurement System and Approach at 140 GHz-Moving to 6G and Above 100 GHz," in IEEE 2018 Global Communications Conference, Dec. 2018, pp. 1–6.

[23] Y. Xing et al., "Verification and calibration of antenna crosspolarization discrimination and penetration loss for millimeter wave communications," in 2018 IEEE 88th VTC, Aug. 2018, pp. 1–6.







- New rulemaking report and order (ET Docket 18-21)
 - **21.2 GHz** of unlicensed spectrum.
 - 95 GHz 3 THz for experimental licenses.
- Novel use cases for sub-THz and THz: wireless cognition, imaging, and communications.
- Measurements and channel models are underway at NYU WIRELESS
- This is an important and historic first step at the FCC perhaps the start of 6G!